

Recent Trends in the Nonfuel Minerals Industry of Iran



Circular 1421



Recent Trends in the Nonfuel Minerals Industry of Iran

By Sinan Hastorun, Karine M. Renaud, and Graham W. Lederer

Circular 1421

U.S. Department of the Interior SALLY JEWELL, Secretary

U.S. Geological Survey Suzette M. Kimball, Director

U.S. Geological Survey, Reston, Virginia: 2016

For more information on the USGS—the Federal source for science about the Earth, its natural and living resources, natural hazards, and the environment—visit http://www.usgs.gov or call 1–888–ASK–USGS.

For an overview of USGS information products, including maps, imagery, and publications, visit http://store.usgs.gov/.

Any use of trade, firm, or product names is for descriptive purposes only and does not imply endorsement by the U.S. Government.

Although this information product, for the most part, is in the public domain, it also may contain copyrighted materials as noted in the text. Permission to reproduce copyrighted items must be secured from the copyright owner.

Suggested citation:

Hastorun, Sinan, Renaud, K.M., and Lederer, G.W., 2016, Recent trends in the nonfuel minerals industry of Iran: U.S. Geological Survey Circular 1421, 18 p., http://dx.doi.org/10.3133/cir1421.

ISSN 1067-084X (print) ISSN 2330-5703 (online)

ISBN 978-1-4113-4066-4

Contents

Introduc	ction	1
	Resources and Reserves	
	s in the National Economy	
Mineral	Commodity Production	6
	Commodity Review	
Ва	uxite, Alumina, and Aluminum	8
Ce	ment	9
Co	pper	9
Go	ld	10
Iro	n and Steel	10
Lea	ad and Zinc	11
Ra	re-Earth Elements	12
Outlook		12
Acknow	rledgments	12
Referen	ces Cited	13
Figure	ne e	
rigure		
1.	Map showing locations of select key operating mines and nonfuel	
	mineral processing facilities in Iran	2
2.	Graph showing Iran's share of world production and global ranking for	
	selected mineral commodities in 2014	7
3.	Graphs showing Iran's production of selected mineral commodities from	
	2004 through 2014 and production targets for 2025	7
Tables		
1	Was an in a second an artist and the attitude in terms in a housing an artist and a second a second and a second a second and a second	
1.	Key mines and nonfuel mineral facilities in Iran including major development and expansion projects	3
2	Iran's mineral output and average annual growth; actual and targeted	

Conversion Factors

International System of Units to Inch/Pound

Multiply	Ву	To obtain
	Area	
square kilometer (km²)	247.1	acre
square kilometer (km²)	0.3861	square mile (mi ²)
	Mass	
gram (g)	0.03527	ounce, avoirdupois (oz)
kilogram (kg)	2.205	pound avoirdupois (lb)
metric ton (t)	1.102	ton, short [2,000 lb]
metric ton (t)	0.9842	ton, long [2,240 lb]

Datum

Horizontal coordinate information is referenced to the World Geodetic System 1984 (WGS84).

Abbreviations

CIDCO Cement Investment and Development Company

DRI direct-reduced iron
EAF electric arc furnace

FKCC Fars & Khuzestan Cement Company

FTZ free trade zone

GDP gross domestic product
g/t gram per metric ton
Gt billion metric ton

IMIDRO Iran Mines and Mining Industries Development Renovation Organization

IRALCO Iranian Aluminum Co.
K.D.D. Karoun Dez Dasht

JCPOA Joint Comprehensive Plan of Action

MENA Middle East and North Africa

MIDHCO Middle East Minerals Industries and Mines Development Holding Co.

MKM Mansfelder Kupfer und Messing GmbH

Mt million metric ton

Mt/yr million metric ton per year

NICICO National Iranian Copper Industries Co.

PKP Pars Kohan Diarparsian Steel SKS Kish South Kaveh Steel Co.

SX-EW solvent extraction-electrowinning

t metric ton

t/yr metric ton per year

Recent Trends in the Nonfuel Minerals Industry of Iran¹

By Sinan Hastorun, Karine M. Renaud, and Graham W. Lederer

Introduction

On January 16, 2016, President Obama announced that the United States would lift nuclear-related "secondary sanctions" on transactions by foreign persons and entities involving Iran that took place outside of U.S. jurisdiction in accordance with the "Joint Comprehensive Plan of Action (JCPOA)" signed in July 2015. Prior to the "Implementation Day" of January 16, 2016, U.S. nuclear sanctions imposed on Iran's minerals industry had prohibited foreign investment and trade in petroleum, refined petroleum products, coal, gold and other precious metals, graphite, and raw or semifinished metals such as aluminum and steel (U.S. Department of the Treasury, 2016, p. 1–2). Following Implementation Day, the vast majority of U.S. sanctions on Iran remain in place and Iran's minerals industry remains closed to American companies² (White House, 2016). This Circular provides information on Iran's current supply of, and future mineral extraction and processing projects for, those nonfuel mineral commodities whose output levels may substantially change in the near future.

Mineral Resources and Reserves

The geology of Iran consists of a complex tectonic framework within the broader Alpine-Himalayan orogenic belt and hosts deposits of more than 68 fuel and nonfuel mineral commodities (Press TV, 2015c). Metallic mineral resources occur predominantly within igneous and metamorphic rocks of the Tethyan Eurasian Metallogenic Belt, particularly along the Urumieh-Dokhtar Magmatic Belt that trends northwestsoutheast between the Central Iranian and Sanandaj-Sirjan Terranes in Eşfahān, Hamadān, Kermān, Markazī, Yazd, and Zanjān Provinces (fig. 1; Ghorbani, 2013, p. 243–249; Zürcher and others, 2015, p. 4–5). The Government-run Iranian Mines and Mining Industries Development and Renovation Organization (IMIDRO) planned to identify new nonfuel mineral deposits—in particular, those of bauxite, copper, gold, iron ore, rare-earth elements, and zinc (Iranian Mines and Mining Industries Development and Renovation Organization, 2015a; Karbasian, 2015, p. 3–6). Prospecting efforts would initially focus on an area of 44,800 square kilometers (km²) in six zones extending from Ābādeh in Fārs Province to Jāzmūrīān near Sīstān va Balūchestān Province for chromium, copper, iron ore, and titanium (Press TV, 2015b). The new exploration program would eventually expand to 240,000 km² of territory within 12 Provinces (Press TV, 2015d) running from Bostānābād in Āzarbāyjān-e Sharqī Province in the northwest to Sarāvān in Sīstān va Balūchestān Province in the southeast over the next decade. By comparison, a total area of 100,000 km² had been explored in Iran in the 20th century (Karbasian, 2015, p. 6; Press TV, 2015b, c, d).

The U.S. Geological Survey (2016, p. 31, 61, 63, 77, 91) estimated that Iran held globally significant reserves of feldspar (2d largest in the world), barite (5th largest), gypsum (5th largest), fluorspar (8th largest), and iron ore (10th largest). According to the Government of Iran, nonfuel mineral ore reserves (proven, probable, and possible) were as follows: copper ore, 4.2 billion metric tons (Gt), of which 1.9 Gt were reportedly proven reserves (Samaneh Kansar Zamnin Co., 2013;

¹This Circular is for informational purposes only and reflects publicly available information collected by the U.S. Geological Survey, National Minerals Information Center. No portion of this Circular is intended to be or should be interpreted as promoting any business or trade opportunities with regard to or inside Iran. Any use of trade names is for descriptive purposes only and does not imply endorsement in any way by the U.S. Government.

²U.S. persons/organizations should consult with the U.S. Department of Treasury Office of Foreign Assets Control (https://www.treasury.gov/resource-center/sanctions/Programs/Pages/iran.aspx) to understand the U.S. sanctions regime before pursuing any business or activity in/with Iran.

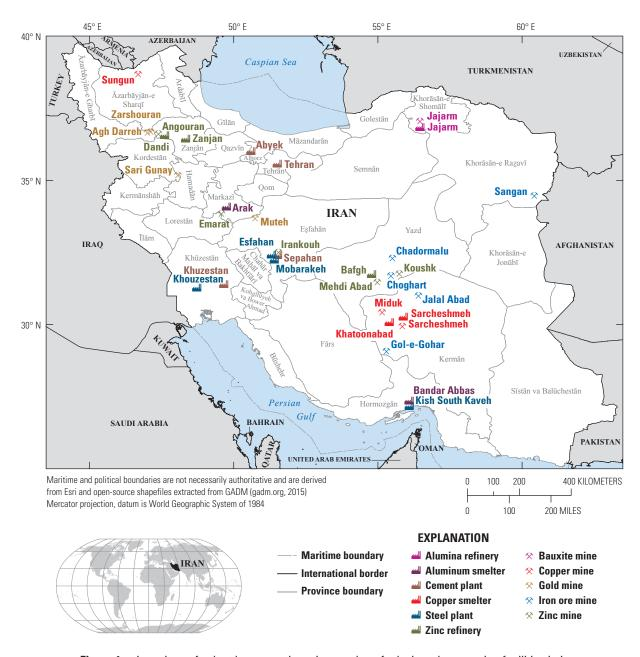


Figure 1. Locations of select key operating mines and nonfuel mineral processing facilities in Iran.

Iran Daily, 2015); iron ore, 2.7 Gt; bauxite and aluminum sources, 1.2 Gt; kaolin, 100 million metric tons (Mt); phosphate rock, 16.5 Mt; zinc, 11 Mt; barite, 10 Mt; manganese, 9.7 Mt; chromium, 8.5 Mt; and gold, 340 metric tons (t) (Iranian Mines and Mining Industries Development and Renovation Organization, 2015a, p. 11; Press TV, 2015a; Sharma, 2015).

Minerals in the National Economy

Iran's nominal gross domestic product (GDP) was \$425.3 billion in 2014, making Iran the third largest economy in the Middle East and North Africa (MENA) region after

Turkey and Saudi Arabia. The country had an extensive mineral production and processing industry that produced more than 40 mineral commodities. Major nonfuel mineral commodities produced by Iran are shown in table 1. Mining accounted for less than 1 percent of the country's GDP, whereas mineral processing, of which aluminum, cement, copper, and steel production were significant components, contributed an additional 4 percent of GDP in 2014. IMIDRO planned to double the contribution of mining and quadruple that of mineral processing within the next decade (Central Bank of the Islamic Republic of Iran, 2015, p. 2; Iran International Magazine, 2015, p. 29; Trade Arabia, 2015; World Bank, 2015).

Table 1. Key mines and nonfuel mineral facilities in Iran including major development and expansion projects.

[Annual capacities in thousand metric tons unless otherwise noted; current capacities as of most recent reference cited. Planned facilities, denoted by (*), do not appear on the map (fig. 1). e, estimated; IMIDRO, Iranian Mines and Mining Industries Development and Renovation Organization; kg, kilogram; NA, not available; =, unchanged; —, not applicable]

	Facility name	companies and major			Annual capacity		_ Capacity
Commodity				Province	Current	Planned	reference
			Bauxite, alumina, a	and aluminum			
Bauxite	Jajarm	Mine	Iran Alumina Co. (IMIDRO)	Khorāsān-e Shomālī	800	=	National Geoscience Database of Iran, undated
Alumina	Arak	Refinery*	Iran Alumina Co. (IMIDRO)	Markazī	_	2,000	Sharma, 2015
Alumina	Jajarm	Refinery	Iran Alumina Co. (IMIDRO)	Khorāsān-e Shomālī	280	=	Iran International Magazine, 2003
Alumina	Asaluyeh	Refinery*	Sinosteel Equipment & Engineering Co. Ltd.	Būshehr	_	1,600	Tasnim News Agence 2016a
Alumina	Sarab	Refinery*	Iran Alumina Co. (IMIDRO)	Āz̄arbāyjān-e Sharqī	_	200	Iran Daily, 2014
Aluminum	Arak	Smelter	Iranian Aluminum Co. (IMIDRO)	Markazī	230	=	Iran International Magazine, 2015
Aluminum	Bandar Abbas	Smelter	Almahdi Aluminum Co. (IMIDRO)	Hormozgān	257	500	Iran International Magazine, 2015; Karbasian, 2015
Aluminum	Asaluyeh	Smelter*	Sinosteel Equipment & Engineering Co. Ltd.	Būshehr	_	350	Tasnim News Agend 2016a
Aluminum	Chabahar	Smelter*	National Aluminum Co.	Sīstān va Balūchestān	_	500	Karbasian, 2015
Aluminum	Jajarm	Smelter*	Iran Alumina Co. (IMIDRO)	Khorāsān-e Shomālī	_	110	Karbasian, 2015
Aluminum	Lamerd	Smelter*	South Aluminum Co. (Ghadir Investment Co., IMIDRO)	Fārs	276	500	Karbasian, 2015
Aluminum	Masjed Soleyman	Smelter*	Kaveh Khozestan Aluminium Co.	Khūzestān	_	375	Iran International Magazine, 2015
			Cemer	nt			
Cement	Abyek	Plant	Abyek Cement Co. (Fars & Khuzestan Cement Co.)	Qazvīn	3,900	=	Intercem Doha, 2013
Cement	Khuzestan	Plant	Khuzestan Cement Co. (Fars & Khuzestan Cement Co.)	Khūzestān	2,500	=	Intercem Doha, 2015
Cement	Sepahan	Plant	Sepahan Cement Co. (Ghadir Investment Co.)	Eşfahān	3,100	=	Intercem Doha, 2013
Cement	Tehran	Plant	Tehran Cement Co.	Tehrān	3,200	=	Intercem Doha, 2013
			Сорре	r			
Copper con- centrate	Miduk	Mine	National Iranian Copper Industries Co. (IMIDRO)	Kermān	150	=	International Copper Study Group, 201
Copper con- centrate	Sarcheshmeh	Mine	National Iranian Copper Industries Co. (IMIDRO)	Kermān	640	800	International Copper Study Group, 201
Copper con- centrate	Sungun	Mine	National Iranian Copper Industries Co. (IMIDRO)	Āzarbāyjān-e Sharqī	300	=	International Copper Study Group, 201

4 Recent Trends in the Nonfuel Minerals Industry of Iran

Table 1. Key mines and nonfuel mineral facilities in Iran including major development and expansion projects.—Continued

[Annual capacities in thousand metric tons unless otherwise noted; current capacities as of most recent reference cited. Planned facilities, denoted by (*), do not appear on the map (fig. 1). e, estimated; IMIDRO, Iranian Mines and Mining Industries Development and Renovation Organization; kg, kilogram; NA, not available; =, unchanged; —, not applicable]

0 15	Facility	Facility Major operating companies and major type equity owners			Annual	capacity	_ Capacity reference
Commodity	name			Province	Current	Planned	
Copper—Continued							
Copper concentrate	Chah Fir- ouzeh	Mine*	National Iranian Copper Industries Co. (IMIDRO)	Kermān	_	100	International Copper Study Group, 2015
Copper, anode	Khatoonabad	Smelter	National Iranian Copper Industries Co. (IMIDRO)	Kermān	80	120	International Copper Study Group, 2015
Copper, anode	Sarcheshmeh	Smelter	National Iranian Copper Industries Co. (IMIDRO)	Kermān	145	280	International Copper Study Group, 2015
Copper, cathode	Sarcheshmeh	Refinery	National Iranian Copper Industries Co. (IMIDRO)	Kermān	240	=	International Copper Study Group, 2015
Copper, cathode	Khatoonabad	Refinery*	National Iranian Copper Industries Co. (IMIDRO)	Kermān	_	200	International Copper Study Group, 2015
Copper, cathode	Miduk	SX-EW	National Iranian Copper Industries Co. (IMIDRO)	Kermān	5	=	International Copper Study Group, 2015
Copper, cathode	Sarcheshmeh	SX-EW	National Iranian Copper Industries Co. (IMIDRO)	Kermān	12	=	International Copper Study Group, 2015
Copper, cathode	Sungun	SX-EW*	National Iranian Copper Industries Co. (IMIDRO)	Āzarbāyjān-e Sharqī	3	53	International Copper Study Group, 2015
			Gold				
Gold (kg)	Agh Darreh	Mine	Pooya Zarcan Agh Darreh	Āzarbāyjān-e Gharbī	2,200	=	Mehr News Agency, 2014
Gold (kg)	Muteh	Mine	Iran Minerals Production and Supply Co. (IMIDRO)	Eşfahān	300	=	Iran Minerals Production and Supply Co., 2015b
Gold (kg)	Sari Gunay	Mine	Zar Kuh Mining Co.	Kordestān	2,000	=	Press TV, 2015f
Gold (kg)	Zarshouran	Mine	IMIDRO	Āzarbāyjān-e Gharbī	3,000	6,000	Iran International Magazine, 2015
			Iron and s	steel			
Iron ore	Chadormalu	Mine	Chadormalu Mining & Industrial Co. (National Iranian Steel Co., IMIDRO)	Yazd	16,000	=	Iran International Magazine, 2015
Iron ore	Choghart	Mine	Iran Central Iron Ore Co. (National Iranian Steel Co., IMIDRO)	Yazd	3,250	6,200	Iran Central Iron Ore Co., undated; Iran International Magazine, 2001
Iron ore	Gol-e-Gohar	Mine	Gol-e-Gohar Iron Ore Co. (National Iranian Steel Co., IMIDRO)	Kermān	7,000	=	Iran International Magazine, 2015
Iron ore	Jalal Abad	Mine	Iran Minerals Production and Supply Co. (IMIDRO)	Kermān	2,000	4,000	Iran Daily, 2012
Iron ore	Sangan	Mine	Sangan Iron Ore Co. (National Iranian Steel Co., IMIDRO)	Khorāsān-e Ra <u>z</u> avī	2,600	5,000	IMIDRO, 2012
Iron ore pellets	Persian Metallics	Plant*	Danieli Group, Butia Iranian Steel Co.	Sīstān va Balūchestān	_	6,000	Moggridge, 2016a

Table 1. Key mines and nonfuel mineral facilities in Iran including major development and expansion projects.—Continued

[Annual capacities in thousand metric tons unless otherwise noted; current capacities as of most recent reference cited. Planned facilities, denoted by (*), do not appear on the map (fig. 1). e, estimated; IMIDRO, Iranian Mines and Mining Industries Development and Renovation Organization; kg, kilogram; NA, not available; =, unchanged; —, not applicable]

	Facility name	Facility	Major operating		Annual	capacity	_ Capacity
Commodity		type co	companies and major equity owners	Province	Current	Planned	reference
			Iron and steel—	-Continued			
Iron ore pellets	NA	Plant*	KIOCL Ltd.	NA	_	1,100	Das and Serapio, 2016
Iron, direct- reduced	Hormozgan	Plant	Hormozgan Steel Co. (National Iranian Steel Co., IMIDRO)	Hormozgān	1,500	3,000	Havasi, 2016
Iron, direct- reduced	Khouzestan	Plant	Khouzestan Steel Co. (National Iranian Steel Co., IMIDRO)	Khūzestān	4,000	=	Khouzestan Steel Co undated
Iron, direct- reduced	Mobarakeh	Plant	Mobarakeh Steel Co. (National Iranian Steel Co., IMIDRO)	Eşfahān	5,000	=	Mobarakeh Steel Coundated
Steel, crude	Esfahan	Plant	Esfahan Steel Co. (National Iranian Steel Co., IMIDRO)	Eşfahān	3,600	4,200	Iran International Magazine, 2015
Steel, crude	Khouzestan	Plant	Khouzestan Steel Co. (National Iranian Steel Co., IMIDRO)	Khūzestān	3,600	=	Khouzestan Steel Co undated
Steel, crude	Kish South Kaveh	Plant	Kish South Kaveh Steel Co.	Hormozgān	1,200	2,400	Moggridge, 2016b
Steel, crude	Mobarakeh	Plant	Mobarakeh Steel Co. (National Iranian Steel Co., IMIDRO)	Eşfahān	5,400	=	Iran International Magazine, 2015
Steel, crude	Arvand	Plant*	Arvand Jahanara Steel Co., Kish South Kaveh Steel Co., United Steel Indus- trial Co.	Khūzestān	_	5,000	Financial Tribune, 2015c
Steel, crude	Chabahar	Plant*	Pars Kohan Diaparsian Steel, POSCO	Sīstān va Balūchestān	_	1,600	Jin, 2016
Steel, crude	Persian Metallics	Plant*	Danieli Group, Butia Iranian Steel Co.	Sīstān va Balūchestān	_	1,500	Financial Tribune, 2016b
Steel, crude	Qeshm	Plant*	Qeshm Steel Mills (IMIDRO)	Hormozgān	_	1,600	Karbasian, 2015
			Lead and	zinc			
Lead con- centrate	Dandi	Plant	Calcimin Co. (Iran Zinc Mine Development Co., IMIDRO)	Zanjān	30	=	Iran Zinc Mines Development Co., undated
Lead con- centrate	Zanjan	Plant	Zanjan Zinc Khales Sazan Industrial Group	Zanjān	20	=	Zanjan Zinc Khales Sazan Industrial Group, 2016
Lead, refined	Zanjan	Refinery	National Iranian Lead & Zinc Co. (IMIDRO)	Zanjān	40	=	National Geoscience Database of Iran, undated
Lead and zinc ore	Angouran	Mine	Calcimin Co. (Iran Zinc Mine Development Co., IMIDRO)	Zanjān	1,000	=	Minews, 2015a

Table 1. Key mines and nonfuel mineral facilities in Iran including major development and expansion projects.—Continued

[Annual capacities in thousand metric tons unless otherwise noted; current capacities as of most recent reference cited. Planned facilities, denoted by (*), do not appear on the map (fig. 1). e, estimated; IMIDRO, Iranian Mines and Mining Industries Development and Renovation Organization; kg, kilogram; NA, not available; =, unchanged; —, not applicable]

0 !!!	Facility name	Facility	Facility Facility Major operating			Annual	capacity	Capacity
Commodity		type	companies and major equity owners	Province	Current	Planned	reference	
			Lead and zinc—	-Continued				
Lead and zinc ore	Emarat	Mine	Ber-Oner Tehran Co.	Markazī	150	=	Tete Mining, undated	
Lead and zinc ore	Irankouh	Mine	Bama Co.	Eşfahān	100	=	Bama Co., undated	
Lead and zinc ore	Koushk	Mine	Bafgh Mining Co.	Yazd	120	=	Hannam & Partners, 2015	
Lead and zinc ore	Mehdi Abad	Mine	Mehdiabad Zinc Co. (K.D.D. Group)	Yazd	700e	6,000e	Minews, 2015d; IMIDRO, 2016	
Zinc con- centrate	Dandi	Plant	Calcimin Co. (Iran Zinc Mine Development Co., IMIDRO)	Zanjān	500	=	Iran Zinc Mines Development Co., undated	
Zinc con- centrate	Mehdi Abad	Plant	Mehdiabad Zinc Co. (K.D.D. Group)	Yazd	100	800	Minews, 2015d; IMIDRO, 2016	
Zinc con- centrate	Zanjan	Plant	Zangan Zinc Industry LLP (Iran Zinc Mine Development Co., IMIDRO)	Zanjān	250	=	Iran Zinc Mines Development Co., undated	
Zinc con- centrate	Zanjan	Plant	Zanjan Zinc Khales Sazan Industrial Group	Zanjān	200	=	Zanjan Zinc Khales Sazan Industrial Group, 2016	
Zinc, refined	Bafgh	Refinery	Bafgh Zinc Smelting Co. (Iran Zinc Mine Development Co., IMIDRO)	Yazd	30	=	Iran Zinc Mines Development Co., undated	
Zinc, refined	Dandi	Refinery	Calcimin Co. (Iran Zinc Mine Development Co., IMIDRO)	Zanjān	80	=	Iran Zinc Mines Development Co., undated	
Zinc, refined	Zanjan	Refinery	Zanjan Zinc Khales Sazan Industrial Group	Zanjān	35	=	Zanjan Zinc Khales Sazan Industrial Group, 2016	
Zinc, refined	Mehdi Abad	Refinery*	Mehdiabad Zinc Co. (K.D.D. Group)	Yazd	_	100	Tete Mining, undated	

Mineral Commodity Production

Iran ranked among the top 15 producers in the world for nine nonfuel mineral commodities in 2014. For gypsum and barite, the country's shares of world production were particularly significant, making it the 2d-leading producer of gypsum and the 6th-leading producer of barite, with 6.1 percent and 3.6 percent of world output, respectively. Iran was also the world's 7th-leading producer of cement, feldspar, and fluorspar; 8th-leading producer of bentonite; 9th-leading producer of molybdenum; 11th-leading producer of iron ore; and 14th-leading producer of crude steel (fig. 2; U.S. Geological Survey, 2016, p. 31, 45, 51, 61, 63, 77, 91, 113; World Steel Association, 2016). Within

the MENA region, Iran ranked first in output for copper (Reichl and others, 2016, p. 101), fluorspar, gypsum, iron ore, and molybdenum. It also ranked second after Morocco for barite and after Turkey for bentonite, cement, crude steel, feldspar, lead, and zinc. Iran was not a globally or regionally significant producer of alumina, aluminum, bauxite, or gold (Reichl and others, 2016, p. 101; Mowafa Taib, U.S. Geological Survey, unpub. data, 2016).

IMIDRO, which owns and operates most of the country's mines and mineral processing facilities, aims to substantially increase the volume of Iran's total mineral output to 200 Mt by 2025 (Iranian Mines and Mining Industries Development and Renovation Organization, 2015a, p. 13). As production levels for many industrial minerals were already relatively

high, output targets have been established primarily for metals (fig. 3). Accordingly, Iran plans to quadruple the output of aluminum, copper cathode, direct-reduced iron, and iron ore pellets; triple that of crude steel and gold; and double that of cement, pig iron, and zinc (Karbasian, 2014, p. 4; Financial Tribune, 2015d; Iranian Mines and Mining Industries Development and Renovation Organization, 2015a, p. 6). At levels envisioned by the Government, Iran would become the leading producer of nonfuel mineral commodities in the MENA region, but would still trail Algeria in zinc production, Egypt in gold, Turkey in steel,

and the United Arab Emirates in aluminum (Mowafa Taib, U.S. Geological Survey, unpub. data, 2016). Except for cement, gold, and iron ore, annual growth rates needed to reach the 2025 production targets significantly exceed those realized in the past decade, highlighting the substantial amount of investment into Iran's minerals industry that would be required (table 2). The Government of Iran estimated funds required for building and upgrading mines and facilities to exceed \$29 billion, a substantial portion of which it hoped would be provided through foreign investment (Bloomberg, 2015; Financial Tribune, 2015c).

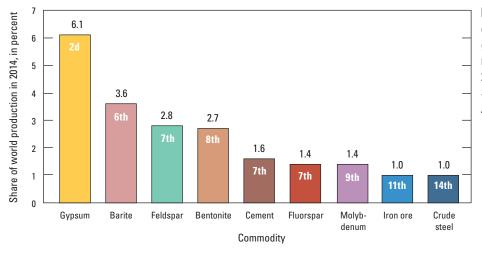


Figure 2. Iran's share of world production and global ranking for selected mineral commodities in 2014 (U.S. Geological Survey, 2016; World Steel Association, 2016).

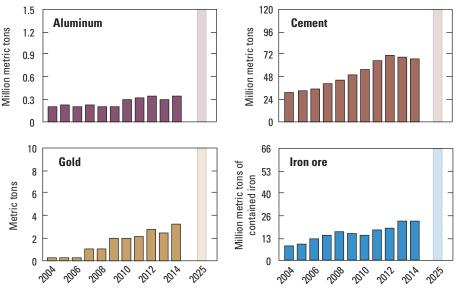


Figure 3. Iran's production of selected mineral commodities from 2004 through 2014 (Mobbs, 2010, 2011, 2012, 2013, 2015; Staff, 2016; Sinan Hastorun, U.S. Geological Survey, unpub. data, 2016) and production targets for 2025 (Financial Tribune, 2015d; Iranian Mines and Mining Industries Development and Renovation Organization, 2015a, b).

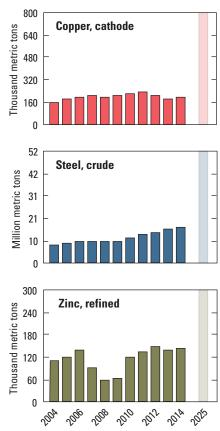


Table 2. Iran's mineral output and average annual growth: actual and targeted.

[Mineral output in million metric tons unless otherwise specified. Sources: Mobbs (2010); Karbasian (2014); Financial Tribune (2015c); Iranian Mines and Mining Industries Development and Renovation Organization (2015a); Sinan Hastorun, U.S. Geological Survey, unpub. data (2016)]

Commodity	Minera	l output	Annual growth (percent)		
	2014	2025	2004–2014	2015–2025	
Aluminum	0.4	1.5	5	14	
Cement	66.4	120	8	6	
Copper, cathode ¹	194	800	2	14	
Gold ²	3.3	10	33	11	
Iron ore, iron content	23.7	66.2	10	10	
Steel, crude	16.3	52	7	11	
Zinc, refined ¹	142	300	3	7	

¹Mineral output in thousand metric tons.

Mineral Commodity Review

Bauxite, Alumina, and Aluminum

Iran was a minor producer of bauxite, alumina, and aluminum in the MENA region and globally in 2014 (Reichl and others, 2016, p. 141, 143; Mowafa Taib, U.S. Geological Survey, unpub. data, 2016). The country's production of bauxite decreased by 36 percent to 504,000 t and output continued to lag behind domestic demand from alumina and aluminum producers (fig. 3; Minews, 2015c). Iran Alumina Co., the only producer of bauxite and alumina in the country, operated the Jajarm Mine, Khorāsān-e Shomālī Province, the country's largest bauxite mine with estimated reserves of 10.6 Mt averaging 47 percent total available alumina (Ghorbani, 2013, p. 319). The mine supplied about 36 percent of Iran's annual domestic bauxite consumption, whereas imports, mostly from Guinea, accounted for the remaining 64 percent (Sharma, 2015). Iran Alumina Co. also operated a 280,000-metric-ton-per-year (t/yr) alumina refinery in Jājarm, which met about a quarter of annual domestic demand (table 1; Robinson, 2015). In 2014, alumina production increased by 3 percent to 252,000 t (fig. 3). During the year, Iran exported 47,300 t of alumina to Tajikistan for the first time and imported 135,100 t of alumina from China and India (Ministry of Industry, Mine, and Trade, 2014, p. 32, 34). In order to increase bauxite production, Iran Alumina Co. continued to explore deposits domestically in Kerman, Kohgīluyeh va Bowyer Aḥmad, Semnān, and Yazd Provinces (Minews, 2015b) as well as abroad in Guinea through the recently renewed 4-million-metric-ton-per-year (Mt/yr) Societe des Bauxites de Dabola-Tougue project, which was 51 percent owned

by IMIDRO and 49 percent by the Government of Guinea (Islamic Republic News Agency, 2015). As of May 2016, IMIDRO was in the process of evaluating alternatives to transport bauxite from the inland mine to a port in Guinea, including the construction of a railway (Nasseri and Kalantari, 2016). In 2015, the company discovered deposits at the Ganou and Taash Mines in Semnān Province and was in the process of obtaining operating permits for mines in Kerman and Yazd Provinces (Iran International Magazine, 2015, p. 118). It planned to build a 2-Mt/yr capacity alumina refinery (from bauxite) in Arāk, Markazī Province, and a 200,000-t/yr alumina (from nepheline syenite) refinery in Sarāb, Āzarbāyjān-e Sharqī Province (table 1; Iran Daily, 2014; Sharma, 2015). In March 2016, Sinosteel Equipment and Engineering Co. Ltd. of China announced plans to build a 1.6-Mt/yr alumina plant (formerly known as the Persian Gulf Alumina Project) to be supplied with imported bauxite from the Guinean project and an aluminum smelter with production capacity of 350,000 t/yr of aluminum ingots (table 1; Tasnim News Agency, 2016a).

Two companies produced primary aluminum in Iran: Iranian Aluminum Co. (IRALCO) and Almahdi Aluminum Co. (table 1). In 2014, total aluminum production increased by 20 percent from 2013 to 354,000 t (Iranian Mines and Mining Industries Development and Renovation Organization, 2014, p. 10; 2015a, p. 12; Sharma, 2015); however, the aluminum output in 2013 had been below the country's average annual output of about 320,000 t (fig. 3). Iran's aluminum output was the lowest among Persian Gulf countries (Bahrain, Oman, Qatar, Saudi Arabia, and United Arab Emirates) except for Kuwait, which did not produce aluminum. Despite Iran's abundant reserves of natural gas available for energy use, insufficient electricity generation as well as a shortage of bauxite input continued to prevent full utilization of the country's total aluminum capacity, which was 487,000 t/yr in 2015 (table 1; Sharma, 2015; Foundry-Suppliers.com, 2016; Nasseri and Kalantari, 2016). To reach the Government's 2025 target output of 1.5 Mt of aluminum, an average annual growth rate of 14 percent would be required starting in 2015, almost triple the 5 percent in the previous decade (table 2; fig. 3; Mottahedi and Mottahedi, 2012; Farge, 2013; Iran International Magazine, 2015, p. 20, 118). The target had been in place since 2000, but was unmet as a component of the 5th National Development Plan for 2010 through 2015 (Mottahedi and Mottahedi, 2012; Financial Tribune, 2015a). IMIDRO planned to achieve the goal through foreign investment of about \$10 billion and a commitment by the Government to supply electricity to new aluminum plants at fixed rates under long-term agreements. It also planned to increase domestic aluminum output to 770,000 t/yr by 2016 through expansion of the sector's total capacity (Farge, 2013) and to export 60 percent of output (Nasseri and Kalantari, 2016). Official plans included the expansion of Almahdi's Hormozgān smelter capacity from 110,000 t/yr to 257,000 t/yr (Iran International Magazine, 2015, p. 102) and the construction of two new smelters: a 110,000-t/yr smelter in Jājarm by Iran Alumina Co. and a 276,000-t/yr smelter in Lamerd, Fars Province,

²Mineral output in metric tons.

by South Aluminum Co. (SALCO) (Karbasian, 2015, p. 5). Almahdi and SALCO planned to further increase the capacities of each smelter to 500,000 t/yr by 2025 (Karbasian, 2015, p. 5). Kaveh Khozestan Aluminium Co. was in the process of building an aluminum smelter with a 375,000-t/yr capacity in Masjed Soleymān, Khūzestān Province, through two phases (Hosseini and Moghadam, 2014; Iran International Magazine, 2015, p. 30). India's National Aluminum Co. was considering building a 500,000-t/yr aluminum smelter complex in Chābahār, Sīstān va Balūchestān Province (table 1; Karbasian, 2015; Dash and Das, 2016).

Cement

Iran was the second-leading cement producer in the MENA region after Turkey (U.S. Geological Survey, 2016, p. 45) and competed with the latter and Pakistan for the export markets of neighboring countries such as Iraq and Afghanistan (Kalb, 2014). In 2014, Iran's cement production decreased by 33 percent to 66.4 Mt after decreasing by 2 percent in 2013, owing largely to a continuing decline in domestic consumption and the resulting contraction of the construction sector since 2012 (fig. 3). Iran's cement consumption amounted to 54.0 Mt in 2014 compared with 55.6 Mt in 2013 and 57.6 Mt in 2012 (International Cement Review, 2015, p. 177). To reach the Government's 2025 target output of 120 Mt of cement, an average annual growth rate of 6 percent would be required starting in 2015 compared with 8 percent in the previous decade (table 2; fig. 3; Financial Tribune, 2015d). The cement sector faced challenges, such as reduced construction activity and an inadequate provision of natural gas to industrial users, which have prompted the idling of a portion of its capacity. A surplus stock of 17 Mt of clinker at yearend 2014 prompted a 30-day halt in production in January 2015 (Global Cement staff, 2015c). As of early 2016, 35 percent of total cement capacity remained inactive (Global Cement staff, 2016). Cement producers have increasingly focused on exports in recent years to compensate for falling demand. Iran was the leading global exporter of cement, shipping 19.4 Mt (including clinker) in 2014, primarily to countries in the Middle East and Central Asia (International Cement Review, 2015, p. 7). Iraq was the main recipient of exports of cement from Iran, receiving 51 percent, followed by Afghanistan, Kuwait, and Qatar (9 percent each); Turkmenistan (6 percent); and Pakistan (5 percent). The Government aimed to increase cement exports to 21 Mt/yr by 2017 and to 32 Mt/yr by 2025 (Financial Tribune, 2015d; Global Cement staff, 2015b, c; International Cement Review, 2015; Tajik, 2016).

There were 71 cement plants in Iran in 2015 with a combined capacity of 80.6 Mt/yr, including 64 grey cement plants and 7 white cement plants (International Cement Review, 2015, p. 177; Tajik, 2016). As of early 2016, utilized capacity of the cement sector amounted to 66 Mt/yr. The construction of 54 new plants with an additional capacity of 48.3 Mt/yr was planned (Global Cement staff, 2015a; Financial Tribune, 2015d). Of these, 10 plants were near

completion as of September 2015, with 8.3 Mt/yr of capacity expected to come online in 2016 (Tajik, 2016). Government-backed companies, including Fars & Khuzestan Cement Co. (FKCC), Tehran Cement Co., and Ghadir Investment Co., controlled 63 percent of the cement market by sales. FKCC, the leading cement producer, operated 17 plants with a total capacity of 24.8 Mt/yr, including the 3.9-Mt/yr Abyek plant, the largest in Iran (Intercem Doha, 2015). Tehran Cement, the second-leading cement producer, operated seven plants with a total capacity of 10.6 Mt, whereas Cement Investment and Development Co. (CIDCO) operated five plants with a total capacity of 8.1 Mt (table 1; International Cement Review, 2015, p. 176). The market share of privately owned companies continued to increase, reaching 37 percent in 2015 (Global Cement staff, 2015a, 2016; Tajik, 2016).

Copper

Iran was the leading copper producer in the MENA region (Reichl and others, 2016, p. 144–145; Mowafa Taib, U.S. Geological Survey, unpub. data, 2016). In 2014, the country's production of copper concentrate increased by 5 percent to 790,000 t, copper anode by 4 percent to 232,500 t, and copper cathode by 3 percent to 194,000 t from those of 2013 (fig. 3). To reach the Government's 2025 target output of 800,000 t of copper cathode, an average annual growth rate of 14 percent would be required starting in 2015, a sevenfold increase compared with 2 percent registered in the previous decade (table 2; fig. 3; Iran International Magazine, 2015, p. 20; Iranian Mines and Mining Investment Development and Renovation Organization, 2015a, p. 13). In 2014, Iran exported 46,600 t and imported only 400 t of copper cathode (Ministry of Industry, Mine, and Trade, 2014, p. 33, 35).

National Iranian Copper Industries Co. (NICICO), the leading producer of copper in the country, operated the country's three major copper mines of Miduk, Sarcheshmeh, and Sungun, whose combined reserves (proven, probable, and possible) were estimated by an Iranian exploration study to be 2.6 Gt of ore containing 0.6 percent copper (table 1; Samaneh Kansar Zamnin Co., 2013). The company was in the process of increasing copper production through expansion of existing facilities in 2015. During the year, NICICO added about 300,000 t/yr to its total copper concentrate production capacity by commissioning two ore beneficiation units in Sarcheshmeh and Sungun. The capacity of the Sarcheshmeh copper complex increased by 160,000 t/yr of copper concentrate and 1,100 t/yr of molybdenum concentrate (National Iranian Copper Industries Co., 2015b), whereas that of the Sungun copper complex doubled to 300,000 t/yr of copper concentrate (Financial Tribune, 2015f; Ghale, 2015). NICICO planned to increase its output of copper concentrate from 251,000 t in 2015 to 300,000 t/yr in 2016 and to 400,000 t/yr by 2018 (International Mining, 2014; National Iranian Copper Industries Co., 2015a, b). The company was also in the process of building the 200,000-t/yr Khatoonabad refinery in Kerman Province, and the 50,000-t/yr Sungun solvent extraction-electrowinning

plant to produce copper cathodes (Burton, 2014; Iran International Magazine, 2015, p. 38). In addition to 42,500 t of copper concentrate, NICICO produced about 381 t of molybdenum concentrate and 53 t of sludge containing gold and silver in Sarcheshmeh in April 2014 (Minews, 2015e).

In October 2015, NICICO signed an investment agreement with the Middle East Mineral Industries and Mines Development Holding Co. (MIDHCO), Mahan Industries and Mines Development Corp., and Mofid Economic Group for the construction of the 100,000-t/yr Chah Firouzeh copper concentrator plant in Kerman Province, southwestern Iran. The plant, which would be 65-percent owned by the three privately owned companies, was expected to begin operating by 2019 (National Iranian Copper Industries Co., 2015a). In February 2016, NICICO signed a memorandum of understanding with Germany's Mansfelder Kupfer und Messing GmbH (MKM) on a \$1.1 billion investment in the development of downstream copper fabrication capacity in Iran and the delivery of 70,000 t/yr of copper cathode to MKM (National Iranian Copper Industries Co., 2016a). In April 2016, NICICO announced that owing to low prevailing global copper prices, it would scale back its plans to increase production to 700,000 t/yr of copper in concentrate in the near future; however, it still aimed to reach 420,000 t/yr by 2020. The company exported about 40 percent of its concentrate production in 2015 instead of processing it into cathode owing to relatively high labor costs that prevailed in domestic smelting and refining (National Iranian Copper Industries Co., 2016b).

Gold

Iran was a minor producer of gold in the MENA region and globally, producing at levels substantially lower than those of Egypt, Saudi Arabia, and Turkey in 2014 (Reichl and others, 2016, p. 151-152; Mowafa Taib, U.S. Geological Survey, unpub. data, 2016). The country's production of gold increased by 32 percent from 2013 to about 3.3 t in 2014 (fig. 3). To reach the Government's 2025 target output of 10 t of gold, an average annual growth rate of 11 percent would be required starting in 2015, one-third of the 33 percent registered in the previous decade, when Iran's gold production had been very small (table 2, fig. 3; Iranian Mines and Mining Investment Development and Renovation Organization, 2015a, p. 13). IMIDRO planned to further increase production to 6 t/yr of gold in 2017 by commissioning the Zarshouran and Sari Gunay Mines. The Agh Darreh, Muteh, and Sari Gunay Mines had probable reserves of 30 t, 14 t, and 63 t, respectively (Ghorbani, 2013, p. 322). Ore reserves in Zarshouran were estimated at 11.5 Mt with an average grade of 7.9 grams per metric ton (g/t) gold, equivalent to 91 t of gold, which would make the mine the largest in Iran once it becomes fully operational. Pilot gold production began at the Zarshouran Mine in September 2014. In November 2014, the Zarshouran refinery began operating with a production

capacity of 3 t/yr of gold, 1 t/yr of mercury, and 2.5 t/yr of silver (Mines & Mining Industries English Magazine, 2015; Mukhopadhyay, 2015). Gold extraction was expected to start in Sari Gunay in 2015 with a metal output target of 2 t/yr by 2016; average grade of reserves was about 1.6 g/t gold (Press TV, 2015f). The completion of the mine by Zar Kuh Mining Co. had been delayed in September 2013 and then again in October 2014, but production could eventually exceed 3 t/yr of gold (Minews, 2015c).

Iron and Steel

Iron Ore.—Iran was the leading iron ore and directreduced iron (DRI) producer in the MENA region (World Steel Association, 2015, p. 97, 102; Reichl and others, 2016, p. 135; U.S. Geological Survey, 2016, p. 91; Mowafa Taib, U.S. Geological Survey, unpub. data, 2016). In 2014, the country's production of iron ore concentrate remained at 48.5 Mt, of which 21 Mt was pelletized iron ore (Karbasian, 2014, p. 4; World Steel Association, 2015, p. 102). DRI output remained at 14.6 Mt, whereas pig iron output increased by 39 percent to 2.8 Mt (World Steel Association, 2015, p. 91, 97). Iran's iron ore production has nearly tripled over the past 10 years and continues to grow at an annual rate of 10 percent; if sustained, the rate of growth would be sufficient to meet the Government's 2025 target output of 66.2 Mt of iron ore (table 2; fig. 3 Karbasian, 2014, p. 4). In 2014, Iran exported 21.8 Mt of iron ore, making it the ninth-leading exporter globally (World Steel Association, 2015, p. 103). Exports were projected to decrease to less than 10 Mt by 2017 owing to increased consumption of iron ore by domestic steel producers and declining global prices (Serapio, 2015). Most of Iran's iron ore exports were received by China. In 2015, exports to China decreased by 40 percent from 2014 to 13.2 Mt owing primarily to prevailing low global iron ore prices (Financial Tribune, 2016a).

There were 156 iron ore mines in operation in 2014; however, 8 mines accounted for about 86 percent of Iran's total reserves. The Sangan, Gol-e-Gohar, and Chadormalu Mines, in which IMIDRO owned minority shares, were the largest iron ore mines operating in the MENA region with reserves of 1.2 Gt, 1.0 Gt, and 0.2 Gt, respectively (table 1; Karbasian, 2014, p. 9). In March 2015, IMIDRO announced the discovery of 200 Mt in new iron ore reserves at the Sangan Mine (Mining.com, 2015). The leading producers of iron ore were Chadormalu Mining & Industrial Co., Gol-e-Gohar Iron Ore Co., and Iran Central Iron Ore Co. (table 1; Iranian Mines and Mining Industries Development and Renovation Organization, 2012; Press TV, 2015e). Privately owned iron ore mines had a total capacity of 12 Mt/yr. As almost all of their output was exported, they accounted for about 20 percent of domestic production, but nearly half of Iran's iron ore exports in 2014 (Angel, 2015). Approximately 70 percent of private capacity went offline from late 2014, when about 6 Mt of capacity had shut down, to early 2016 owing to low prevailing global iron ore prices, lack of export competitiveness caused by operational costs, and increase in mining royalty enacted in March 2015 (Financial Tribune, 2014, 2016a; Thomson Reuters, 2015).

Iran's production of iron ore pellets and DRI was projected to increase with the construction of multiple new iron facilities. In addition, the Gol-e Gohar and Sangan Mines planned to initiate pellet production in March 2016, increasing capacity by more than 5 Mt/yr, which would reduce the country's reliance on imports. In February 2016, Danieli Group of Italy and IMIDRO launched the Persian Metallics project with an output target of 6 Mt/yr of pellets for steelmaking using electric arc furnace (EAF) technology in southern Iran (Moggridge, 2016a; Press TV, 2016a). Also as of February 2016, KIOCL Ltd. of India planned to build an iron ore pellet complex with a capacity of 1.1 Mt/yr and Hormozgan Steel Co. planned to nearly double the capacity of its DRI plant in Bandar 'Abbās, Hormozgān Province, to 3 Mt/yr (table 1; Das and Serapio, 2016; Havasi, 2016).

Steel.—Iran was the second-leading steelmaker in the MENA region after Turkey (World Steel Association, 2015, p. 1–2; Mowafa Taib, U.S. Geological Survey, unpub. data, 2016); however, one-half of its downstream industry either produced below capacity or remained nonoperational in early 2016 (Frost & Sullivan, 2016). In 2014, the country's production of crude steel increased by 6 percent to 16.3 Mt (World Steel Association, 2015, p. 2, 2016). About 83 percent of steel production was based on electric arc furnace (EAF) technology (World Steel Association, 2015, p. 18). To reach the Government's 2025 target output of 52 Mt of crude steel, an average annual growth rate of 11 percent would be required starting in 2015 compared with 7 percent registered in the previous decade (table 2, fig. 3; Iranian Mines and Mining Investment Development and Renovation Organization, 2015a, p. 13). It would also require Iran to boost its production capacity of iron ore concentrate to 53.5 Mt from the current 44 Mt; sponge iron, to 58 Mt from 26 Mt; and pellets, to 88 Mt from 28 Mt (World Steel Association 2015, p. 54, 60, 65, 70). In 2014, Iran exported 1.54 Mt of steel products including ingots and flat, long, semifinished and finished products (World Steel Association, 2015, p. 54, 60, 65, 70). The country's steel exports were expected to reach 7 Mt at the maximum in 2025 (Havasi, 2016).

Iran's leading steel-producing companies were Mobarakeh Steel Co., Khouzestan Steel Co., and Esfahan Steel Co, with market shares of 47 percent, 23 percent, and 20 percent, respectively (table 1; Tasnim News Agency, 2015). Esfahan Steel Co., the sole user of blast furnace technology in Iran, had a total capacity of 3.6 Mt/yr (Yazdizadeh, 2016). IMIDRO planned four major plant construction projects in order to increase the sector's production capacity, including multiple steel plants in Bandar 'Abbās (Moggridge, 2016b) and the Arvand free trade zone (FTZ) (Financial Tribune, 2015c), with total crude steel capacities of 2.4 Mt/yr and 5 Mt/yr, respectively, and plants in Chābahār (Jin, 2016) and the Island of Qeshm (Karbasian, 2015, p. 5), with capacities

of 1.6 Mt/yr each (Karbasian, 2015, p. 5; Mehr News Agency, 2015). The joint construction of three new steel plants along Iran's southern coast by Kish South Kaveh Steel Co. (SKS), Arvand Jahanara Steel Co., and Kuwait's United Steel Industrial Co. was planned in order to turn the Arvand FTZ into Iran's steel production and export hub with its own powerplants for energy self-sufficiency (table 1; Bozorgmehr, 2015; Financial Tribune, 2015c).

Three new steelmaking projects were launched in Iran in 2016. In February, SKS launched the second phase of its project to double total production capacity of three steel plants in Bandar 'Abbās to 2.4 Mt/yr (Moggridge, 2016b). The company expected to complete the expansion in March 2017 (Mostafazan Foundation, 2016), at which point it would account for about 10 percent of Iran's annual steel production. Also in February 2016, POSCO of Republic of Korea signed an agreement with Pars Kohan Diarparsian Steel (PKP) to begin the joint construction of a 1.6-Mt/yr steel plant in Chābahār in 2017 and to add facilities for the production of cold-rolled and galvanized steel in 2019. In April 2016, Danieli signed an agreement with Butia Iranian Steel Co. (BISCO) to jointly construct a 1.5-Mt/yr steel plant (table 1; Jin, 2016; Karimov, 2016; Moggridge, 2016b; Mostafazan Foundation, 2016).

Lead and Zinc

Iran was the second-leading producer of lead and zinc in the MENA region after Turkey, although it was a minor producer globally (Reichl and others, 2016, p. 146, 150; Mowafa Taib, U.S. Geological Survey, unpub. data, 2016). In 2014, the country produced 700,000 t of zinc and lead concentrates as well as 142,000 t and 72,000 t of zinc and lead ingots, respectively. To reach the Government's 2025 target output of 300,000 t of zinc, an average annual growth rate of 7 percent would be required starting in 2015, more than double the 3 percent registered in the previous decade (table 2, fig. 3; Iranian Mines and Mining Investment Development and Renovation Organization, 2015a, p. 13). Processors used only 35 to 40 percent of their 2-Mt/yr total capacity owing to insufficient ore production at mines. The total refining capacity of 60 active processing units in the country was 450,000 t/yr of zinc ingots and 420,000 t/yr of lead ingots. Iran exported more than half of its zinc and lead ingot output. In 2014, exports amounted to 80,900 t of zinc ingots and 60,400 t of lead ingots, whereas imports were only 630 t and 500 t, respectively (Ministry of Industry, Mine, and Trade, 2014, p. 32, 34; Iranian Mines and Mining Industries Development and Renovation Organization, 2015b; Minews, 2015d).

Iran's two largest zinc mines were Mehdiabad with reserves of 160 Mt of ore grading at 2 percent zinc and Angouran, with reserves of 9 Mt of ore grading at 26 percent zinc and 6 percent lead (Iranian Mines and Mining Industries Development and Renovation Organization, 2015b; Minews, 2015f). The Mehdiabad Mine was planned to become Iran's main supplier to the domestic industry upon the extraction of

all zinc deposits in Angouran. The capacity of the Angouran Mine was increased from 0.7 Mt/yr to 1 Mt/yr (Minews, 2015b) in 2014 by Calcimin Co. In 2015, a total of 750,000 t of zinc and lead ore was projected to be extracted at the mine through both open pit and underground mining; at that rate, its reserves would be exhausted by 2027 (Iran Minerals Production and Supply Co., 2015a; Minews, 2015a). Angouran's ore was processed by 78 zinc and lead plants located in the vicinity of the mine in Zanjān Province, most of which were relatively small. The three largest processors were Calcimin Co. with 500,000 t/yr of zinc and 30,000 t/yr of lead capacity, Zangan Zinc Industry LLP with 250,000 t/yr of zinc capacity, and Zanjan Zinc Khales Sazan Industries Co.'s 200,000 t/yr of zinc and 20,000 t/yr of lead capacity (Iran Zinc Mines Development Co., undated, p. 2, 15; Zanjan Zinc Khales Sazan Industrial Group, 2016). In March 2015, operations resumed at the Mehdiabad Mine after a \$1 billion investment by Mehdiabad Zinc Co., a subsidiary of Karoun Dez Dasht (K.D.D.) Group, which had a 25-year extraction license to the site (Minews, 2015d). The mine's processing unit had a current capacity of 100,000 t/yr of zinc concentrate, which was planned to be increased to at least 800,000 t/yr (Minews, 2015d; Iranian Mines and Mining Industries Development and Renovation Organization, 2016). Mehdiabad Zinc continued waste stripping operations in the Mehdiabad Mine. The company planned to strip 180 Mt of waste from the mine, whereas only 10 Mt had been stripped in the previous six decades (Minews, 2015d). The company Mehdiabad Zinc also planned to build a processing unit near the mine with a capacity of 100,000 t/yr of zinc and lead ingots by 2018 (table 1; Financial Tribune, 2015b, e; Karbasian, 2015; Minews, 2015a, d; Mobin Mining and Construction Co., 2016b).

Rare-Earth Elements

Iran produced rare-earth elements on an experimental scale. In February 2016, the National Research Center for Minerals located in Alborz Province produced samples containing cerium oxide, lanthanum oxide, mischmetal (a combination of light rare-earth elements), neodymium oxide, praseodymium oxide, and yttrium oxide. In April 2016, plans were announced to begin extracting rare-earth elements as byproducts of uranium mining. IMIDRO began exploration for rare-earth elements and the identification of potential targets in 2014 in order to attract foreign investment and technology for rare-earths processing in Iran. Identified deposits with rare-earth mineralization include (1) low-thorium hydrothermal monazite associated with iron oxide-apatite deposits in the Bāfq mining district of central Iran, (2) monazite associated with a heavy-mineral placer deposit in Marvast, southern Yazd Province, and (3) apatite in the Esfordi, Gazestan, Lakeh-Siah, and Zarigan deposits of the Posht-e-Badam Block in central Iran (Ghorbani, 2013; Scientific Quarterly Journal, 2013; Iran International Magazine, 2015; Mehr News Agency, 2016; Tasnim News Agency, 2016b).

Outlook

Iran's nonfuel mineral output is expected to increase in the post-sanctions era as new deposits are identified or developed across the country and facility capacities are expanded with a view towards diversification of the economy away from hydrocarbons. In particular, the production of aluminum, alumina, bauxite, copper, gold, iron ore, lead, steel, and zinc may increase as a result of the identification of mineral deposits in previously unexplored areas, construction and (or) expansion of mineral extraction and processing complexes, and upgrading of existing mines and facilities as planned by the Government. Research is being officially funded for the development other nonfuel mineral resources, such as rare-earth elements contained in iron-oxidephosphate deposits (Mehr News Agency, 2016). Recovery of byproduct minerals contained in copper ore, such as molybdenum and other metals, may add value to existing mining operations. The lifting of international sanctions on Iran is expected to result in higher inflows of foreign direct investment into the country's mineral sector. As of June 2016, IMIDRO was in talks with Australia's Rio Tinto Group, Switzerland's Glencore plc, Netherland's Trafigura Beheer BV, and Germany's Aurubis AG on the development of new aluminum, copper, gold, and steel projects in Iran (Els, 2016; Press TV, 2016b) and NICICO sought foreign investment in 16 copper production capacity expansion projects (National Iranian Copper Industries Co, 2016b). Whether annual mineral commodity production increases as rapidly as envisioned by the Government will depend largely on integration of modern technology into facilities; provision of energy to aluminum, copper, and steel plants at competitive prices to international investors; stabilization of, or increase in, global metal prices for aluminum, copper, and zinc; and growth of exports in the face of competition for foreign markets by other major mineral producers, such as Turkey and the Persian Gulf countries. Iran's predominantly young, educated workforce may contribute to the country's minerals industry through labor force, technology, and demand factors (Mottahedi and Mottahedi, 2012; Iran International Magazine, 2015).

Acknowledgments

The authors would like to gratefully acknowledge the many valuable suggestions of Mowafa Taib, Thomas Yager, Nedal Nassar, Daniel Edelstein, John DeYoung, Steve Textoris, and Steve Fortier, who helped make this Circular a much better publication, and thank Mr. Taib, Mr. Textoris, and Mr. Fortier for their constant support throughout the preparation of its manuscript and figures.

References Cited

- Angel, Maytaal, 2015, Little joy for Iran's private iron ore exporters from nuclear deal: Thomson Reuters, July 14, 2015, accessed February 5, 2016, at http://in.reuters.com/article/iran-nuclear-iron-idINL5N0ZU1KX20150714.
- Bama Co., [undated], Products: Bama Co., accessed June 16, 2016, at http://www.bamaco.ir/portal/en-us/products.aspx.
- Bloomberg, 2015, Iran seeks \$29 billion for steel to mining projects: Bloomberg, August 4, 2015, accessed March 1, 2016, at http://www.bloomberg.com/news/articles/2015-08-04/iran-seeks-29-billion-for-steel-to-mining-with-end-of-sanctions.
- Bozorgmehr, Najmeh, 2015, Iran eyes Iraq trade decades after war: London, United Kingdom, Financial Times [London, United Kingdom], October 28, 2015, accessed May 1, 2016, at http://www.ft.com/cms/s/0/668edf26-78cd-11e5-933d-efcdc3c11c89.html#axzz47tNsFTst.
- Burton, Mark, 2014, Iran's Nicico launches intnl tender for copper concs, cathode, rod: Metal Bulletin, July 7, 2014, accessed February 25, 2016, at https://www.metalbulletin.com/Article/3358716/Irans-Nicico-launches-intnl-tender-for-copper-concs-cathode-rod.html.
- Central Bank of the Islamic Republic of Iran, 2015, Fourth quarter 1393 (2014/2015):): Central Bank of the Islamic Republic of Iran, Economic Trends, no. 7930 p., accessed January 1, 2016, at http://www.cbi.ir/Category/Economic-Trends en.aspx.
- Das, K.N., and Serapio, Manolo, Jr., 2016, India's KIOCL considers building iron ore plants in Iran: Thomson Reuters, February 3, 2016, accessed February 5, 2016, at http://in.reuters.com/article/india-iran-ironore-idINKCN0VC1FA.
- Dash, Jatindra, and Das, K.N., 2016, NALCO revives \$2 billion Iran smelter plan as sanctions end: Thomson Reuters, January 18, 2016, accessed February 9, 2016, at http://in.reuters.com/article/nat-aluminium-iran-plant-idINKCN0UW193.
- DKL Engineering, Inc., [undated], Acid plant database: Sulphuric Acid on the Web, accessed June 6, 2016, at http://www.sulphuric-acid.com/sulphuric-acid-on-the-web/acid%20plants/Acid Plant Index.htm.
- Els, Frik, 2016, Iran says in talks with Rio, Glencore about copper projects: Mining.com, June 1, 2016, accessed June 6, 2016, at http://www.mining.com/iran-says-talks-rio-glencore-copper-projects/.
- Farge, Emma, 2013, Iran to invest over 8 billion euros in aluminium sector: Thomson Reuters, September 20, 2013, accessed February 10, 2016, at http://www.reuters.com/article/us-iran-aluminium-idUSBRE98J0CO20130920.

- Financial Tribune, 2014, Mines shut amid iron ore slump: Financial Tribune [Tehran, Iran], October 12, 2014, accessed June 1, 2016, at http://financialtribune.com/archive/2016/01/17/articles/business-and-markets/2413/mines-shut-amid-iron-ore-slump.
- Financial Tribune, 2015a, Aluminum production hits 262KT in 3 quarters: Financial Tribune [Tehran, Iran], January 11, 2015, accessed May 30, 2016, at http://financialtribune.com/articles/economy-business-and-markets/8683/aluminum-production-hits-262kt-3-quarters.
- Financial Tribune, 2015b, Angouran lead, zinc reserves dwindling: Financial Tribune [Tehran, Iran], July 14, 2015, accessed February 10, 2016, at http://financialtribune.com/articles/economy-business-and-markets/21186/angouran-lead-zinc-reserves-dwindling.
- Financial Tribune, 2015c, Arvand FTZ strives to become steel hub: Financial Tribune [Tehran, Iran], November 23, 2015, accessed May 10, 2016, at http://financialtribune.com/articles/economy-business-and-markets/30849/arvand-ftz-strives-become-steel-hub.
- Financial Tribune, 2015d, Cement output target; 120 m tons by 2025: Financial Tribune [Tehran, Iran], September 17, accessed March 2, 2016, at http://financialtribune.com/articles/economy-business-and-markets/26009/cement-output-target-120m-tons-2025.
- Financial Tribune, 2015e, Mehdiabad mine development plan on track: Financial Tribune [Tehran, Iran], March 14, 2015, accessed February 9, 2016, at http://financialtribune.com/articles/economy-business-and-markets/13144/mehdiabad-mine-development-plan-track.
- Financial Tribune, 2015f, Sungun copper mine capacity doubles: Financial Tribune [Tehran, Iran], February 17, 2015, accessed March 25, 2016, at http://financialtribune.com/articles/economy-business-and-markets/11328/sungun-copper-mine-capacity-doubles.
- Financial Tribune, 2016a, Iran ups iron ore exports as prices rise: Financial Tribune [Tehran, Iran], April 2, 2016, accessed May 1, 2016, at http://financialtribune.com/articles/economy-business-and-markets/38571/iran-ups-iron-ore-exports-prices-rise.
- Financial Tribune, 2016b, Italian delegates in private sector HQ: Financial Tribune [Tehran, Iran], April 14, 2016, accessed June 6, 2016, at http://financialtribune.com/articles/domestic-economy/39499/italian-delegates-private-sector-hq.
- Foundry-Suppliers.com, 2016, Call for int'l collaboration to develop aluminum industry: Foundry-Suppliers.com, May 16, 2016, accessed June 5, 2016, at http://www.foundry-suppliers.com:8080/news/news?id=146336894926711075.

- Frost & Sullivan, 2016, Iran steeling for growth—Automotive, infrastructure, energy, construction and aviation to witness increased steel demand: Business Wire India, January 27, 2016, accessed February 10, 2016, at http://businesswireindia.com/news/news-details/iran-steeling-growth-automotive-infrastructure-energy-construction-aviation-witness-increased-steel-demand-notes-frost-sullivan/47072.
- gadm.org, 2015, GADM database of global administrative areas, version 2.8: gadm.org, November 2015, accessed June 6, 2016, at http://gadm.org/.
- Ghale, A.B., 2015, Copper, a metal for development:
 National Iranian Copper Industries Co., June 14, 2015,
 accessed January 11, 2016, at http://www.nicico.com/
 DesktopModules/News/NewsView.aspx?TabID=1&Site=
 DouranPortal&Lang=en-US&ItemID=8241&mid=14574&
 wVersion=Staging.
- Ghorbani, Mansour, 2013, The economic geology of Iran: Dordrecht, Netherlands, Springer, 572 p.
- Global Cement staff, 2015a, Iran establishing 30 cement plants: Global Cement News, March 9, 2015, accessed January 20, 2016, at http://www.globalcement.com/news/item/3394-iran-establishing-30-cement-plants.
- Global Cement staff, 2015b, Iran produced 60Mt of cement in 2015 financial year: Global Cement News, April 14, 2015, accessed January 20, 2016, at http://www.globalcement.com/news/item/3523-iran-produced-60mt-of-cement-in-2015-financial-year.
- Global Cement staff, 2015c, Iran stops producing clinker for 30 days: Global Cement News, January 19, 2015, accessed January 20, 2016, at http://www.globalcement.com/news/item/3229-iran-stops-producing-clinker-for-30-days.
- Global Cement staff, 2016, Gas shortage cripples 35% of Iran's cement production: Global Cement News, January 4, 2016, accessed February 2, 2016, at http://www.globalcement.com/news/item/4473-gas-shortage-cripples-35-of-iran-s-cement-production.
- Hannam & Partners, 2015, The mining industry in Iran: Hannam & Partners, accessed June 15, 2016, at http://www.hannamandpartners.com/uploads/2015/10/Iran.pdf.
- Havasi, Amir, 2016, Iran's bumpy road to meet steel targets: Financial Tribune [Tehran, Iran], February 20, 2016, accessed June 1, 2016, at http://financialtribune.com/articles/economy-domestic-economy/36669/iran%E2% 80%99s-bumpy-road-meet-steel-targets.
- Hosseini, S.A., and Moghadam, M.B., 2014, Opportunities, challenges and potential markets in Iran aluminium industry; A case study of Kaveh Khuzestan Aluminium Company: Tehran, Iran, Kaveh Khuzestan Aluminium Co., June 2014, 7 p., accessed May 2, 2016, at http://www.kpars.ir/wp-content/uploads/2014/06/KALCO-Paper.pdf.

- Intercem Doha, 2015, Iran cement capacity 2014, *in* Iran Cement Industries: Pars Communication Progress Co., p. 3.
- International Cement Review, 2015, Iran, *in* The global cement report (11th ed.): Dorking, United Kingdom, International Cement Review, p. 175–177.
- International Copper Study Group, 2015, Directory of copper mines and plants: International Copper Study Group, December 2015.
- International Mining, 2014, Iran ramping up mining activity and NICICO outlines major expansion: International Mining, July 11, 2014, accessed January 11, 2016, at http://im-mining.com/2014/07/11/iran-ramping-up-mining-activity-sarchesmeh-outlines-major-expansion/.
- Iran Central Iron Ore Co., [undated], Iron ore concentrate production lines reform plan: Iran Central Iron Ore Co., accessed June 20, 2016, at http://icioc.ir/%D8%B7%D8%B1%D8%AD-%D8%A7%D8%B5%D9%84%D8%A7%D8%AD-%D8%AE%D8%B7/.
- Iran Daily, 2012, Iron ore processing plant ready for commissioning: Iran Daily [Tehran], July 4, 2012, accessed June 16, 2016, at http://old.iran-daily.com/1391/4/14/MainPaper/4272/Page/4/MainPaper 4272 4.pdf.
- Iran Daily, 2014, German firm to design chemical plant in East Azarbaijan: Iran Daily [Tehran], November 22, 2014, accessed February 11, 2016, at http://www.iran-daily.com/News/55953.html.
- Iran Daily, 2015, Copper concentrate output up: Iran Daily [Tehran], March 15, 2015, accessed February 20, 2016, at http://www.iran-daily.com/News/113929.html.
- Iran International Magazine, 2001, Investment in steel industry: Iran International Magazine, no. 12, accessed June 16, 2016, at http://www.iraninternationalmagazine.com/issue_12/ads/fulad-meli.htm.
- Iran International Magazine, 2003, Inauguration of Jajarm alumina plant: Iran International Magazine, no. 24, accessed June 16, 2016, at http://www.iraninternational magazine.com/issue_24/text/jajarm.htm.
- Iran International Magazine, 2014, Zarshouran, the largest gold mine of Iran: Iran International Magazine, no. 72, accessed June 3, 2016, at http://www.iraninternational magazine.com/issue_72/text/zarshouran.htm.
- Iran International Magazine, 2015, Historic deal: Iran International Magazine, no. 74, 137 p., http://www.iran internationalmagazine.com/ii74-imidro.pdf.
- Iran Minerals Production and Supply Co., 2015a, Affiliates—Angouran lead and zinc complex: Iran Minerals Production and Supply Co. Web page, accessed April 1, 2016, at http://www.impasco.gov.ir/en/Affiliates/UAffiliates.aspx?ID=40e40f55-48ef-4720-a15e-8bbb2f50989e.

- Iran Minerals Production and Supply Co., 2015b, Affiliates—Mouteh Gold Complex: Iran Minerals Production and Supply Co. Web page, accessed June 6, 2016, at http://www.impasco.gov.ir/en/Affiliates/UAffiliates. aspx?ID=27470901-4074-456c-a9d9-1db62dc89f38.
- Iran Zinc Mines Development Co., [undated], Iran Zinc Mines Development Company: Zinc Industry Development Commercial Co., 26 p., accessed May 15, 2016, at http://zidcc.ir/UserFiles/PDF/Brochure.pdf.
- Iranian Mines and Mining Industries Development and Renovation Organization, 2012, Sangan iron ore mines (SIOM): MEsteel.com, 34 p., accessed January 2, 2016, at http://www.mesteel.com/countries/iran/Sangan_Iron_Ore_Mine.pdf.
- Iranian Mines and Mining Industries Development and Renovation Organization, 2014, Iran mining industry: Iranian Mines and Mining Industries Development and Renovation Organization, April 2014, Germany, presentation, 20 p., accessed January 3, 2016, at http://www.numov.org/de/publication-al/doc_view/1301-iran-mining-industry.
- Iranian Mines and Mining Industries Development and Renovation Organization, 2015a, Investment fields & development of the Iranian mine & mining industries sector: Iranian Mines & Mining Industries Summit, May 31 and June 1, 2015, Tehran, Iran, presentation, 22 p., accessed January 3, 2016, at http://imis2015.com/images/sounds/yonesiyan.pdf.
- Iranian Mines and Mining Industries Development and Renovation Organization, 2015b, Lead and zinc industries in world and Iran: Iranian Mines and Mining Industries Development and Renovation Organization, 3 p., accessed January 4, 2016, at http://imidro.gov.ir//parameters/imidro/modules/cdk/upload/content/general_content/47/1434964169 454sl6p4v0jkno664j7jcqj6q6k46.pdf.
- Iranian Mines and Mining Industries Development and Renovation Organization, 2016, International tender to develop Mehdi Abad lead and zinc mine: Iranian Mines and Mining Industries Development and Renovation Organization, January 23, 2016, accessed June 16, 2016, at http://imidro.gov.ir/news/9530-International-Tender-Develop-Mehdi-Abad-Lead-and-Zinc-Mine.html.
- Islamic Republic News Agency, 2015, IMIDRO; Iran, Guinea Conakry to jointly produce bauxite: Islamic Republic News Agency, August 15, 2015, accessed February 6, 2016, at http://www3.irna.ir/en/News/81720232/.
- Jin, Hyunjoo, 2016, UPDATE 1—South Korea's POSCO signs deal to help build Iran steel mill: Thomson Reuters, February 29, 2016, accessed May 3, 2016, at http://www.reuters.com/article/posco-iran-idUSL3N1682RI.

- Kalb, Zep, 2014, Rivalry for region's cement market: Financial Tribune [Tehran, Iran], October 26, 2014, accessed May 30, 2016, at http://financialtribune.com/articles/economy-domestic-economy/3369/rivalry-region%E2%80%99s-cement-market.
- Karbasian, Mehdi, 2014, Overview of the Iranian iron and steel markets: Middle East Iron and Steel Conference, 18th, Dubai, United Arab Emirates, December 8–10, 2014, 19 p., accessed January 4, 2016, at http://imidro.gov.ir/parameters/imidro/modules/cdk/upload/content/general_content/117/1437818857835k49krdhg3pv6d84r4iprv5b8e6.pdf.
- Karbasian, Mehdi, 2015, Overview of the mining sector in Iran: Iran-EU conference on trade and investment, July 23–24, 2015, Vienna, Austria, presentation, 11 p., accessed January 3, 2016, at http://www.minews.ir/images/docs/files/000026/nf00026341-1.pdf.
- Karimov, Fatih, 2016, Italy sign deals to participate in Iran's steel projects: Trend News Agency, April 13, 2016, accessed May 5, 2016, at http://en.trend.az/iran/business/2519177.html.
- Kaveh Khozestan Aluminium Co., [undated], Introduction: Kaveh Hhozestan Aluminium Co., accessed June 4, 2016, at http://www.kalco.ir/en/?page_id=835.
- Khouzestan Steel Co., [undated], Introduction company: Khouzestan Steel Co., accessed June 15, 2016 at http://www.ksc.ir/en/Menu/Introduction%20Company/Introduction%20Company.
- Mehr News Agency, 2014, Iran ranked below 50 in world gold mining—Annual capacity will increase to 6 tons of gold: Mehr News Agency, November 15, 2014, accessed June 21, 2016, at http://www.mehrnews.com/news/2421 251/%D8%B1%D8%AA%D8%AE%D8%B1%D8%A7 %D8%B3%D8%AA%D8%AE%D8%B1%D8%A7%D8 %AC-%D8%AC%D9%87%D8%A7%D9%86%DB%8C-%D8%B7%D9%84%D8%A7%DB%8C-%D8%A8%D9%87-%D8%B1%D8%A7%D9%86-%D8%A8%D9%87-%D8%B2%DB%8C%D8%B1-%DB%B5%DB%B0-%D8%B1%D8%B3%DB%8C%D8%AF-%D8%B3%D8 %A7%D9%84%D8%A7%D9%86%D9%87-%DB%B6-%D8%AA%D9%86-%D8%AA%D9%86-%D8%AA%D9%86-%D8%AA%D9%86-%D8%AA%D9%86-%D8%AA%D9%86-%D8%AA%D9%86-%D8%AA%D9%87-%DB%B6-%D8%AA%D9%86-%D8%AA%D9%86-%D8%AA%D9%86-%D8%AA%D9%86-%D8%AA%D9%87-
- Mehr News Agency, 2015, Iran to launch 11.6 tons capacity of crude steel production: Mehr NewsAgency, February 7, 2015, accessed April 5, 2016, at http://en.mehrnews.com/news/105881/Iran-to-launch-11-6-tons-capacity-of-crude-steel-production.
- Mehr News Agency, 2016, Iran joins rare-earth elements producers: Mehr News Agency, February 29, 2016, accessed April 10, 2016, at http://en.mehrnews.com/news/114862/Iran-joins-rare-earth-elements-producers.

- Mines & Mining Industries English Magazine, 2015, Zarshouran Gold—The mining industry's flagship project: Mines & Mining Industries English Magazine, January, p. 34–36., accessed February 1, 2016, at http://imidro.gov.ir/ parameters/imidro/modules/cdk/upload/content/general_cont ent/100/1436786145718fjp7d28j0q0mh2olnkpt6gsmh2.pdf.
- Minews, 2015a, Angouran zinc and lead extraction on the rise: Minews, May 15, 2015, accessed March 30, 2016, at http://www.minews.ir/en/doc/news/24458/angouran-zinc-and-lead-extraction-on-the-rise.
- Minews, 2015b, Iran to accelerate exploration of bauxite resources: Minews, May 29, 2015, accessed January 20, 2016, at http://www.minews.ir/en/doc/news/24771/iran-to-accelerate-exploration-of-bauxite-resources.
- Minews, 2015c, Kazakhs urged to accelerate completion of Sari Gunay gold mine: Minews, April 15, 2015, accessed March 30, 2016, at http://www.minews.ir/en/doc/news/23683/kazakhs-urged-to-accelerate-completion-of-sari-gunay-gold-mine.
- Minews, 2015d, Mideast's biggest zinc, lead mine revived: Minews, March 8, 2015, accessed March 30, 2016, at http://www.minews.ir/en/doc/news/22535/mideast-s-biggest-zinc-lead-mine-revived.
- Minews, 2015e, NICICO copper ore extraction tops \$12 m: Minews, May 21, 2015, accessed June 14, 2016, at http://www.minews.ir/en/doc/news/24600/nicico-copper-ore-extraction-tops-12m.
- Minews, 2015f, Zanjan's mineral-rich Angouran minemine: Minews, July 7, 2015, accessed March 31, 2016, at http://www.minews.ir/en/doc/news/25749/zanjan-s-mineral-rich-angouran-mine.
- Mining.com, 2015, Large coal and iron ore reserves found in Iran; Official: Mining.com, March 4, 2015, accessed February 5, 2016, at http://www.mining.com/large-coal-iron-ore-reserves-found-iran-official-76569/.
- Ministry of Industry, Mine, and Trade [Islamic Republic of Iran], 2014, Statistics Information of Ministry of Industry, Mine & Trade—Report No. 21: Tehran, Iran, Ministry of Industry, Mine and Trade, 44 p., accessed February 3, 2016, at http://www.mimt.gov.ir//parameters/mimt/modules/cdk/upload/content/statistics_report/676/1442647654885h6muu fq5uja14h2qb3adqu01q1.pdf.
- Mobarakeh Steel Co., [undated], Iron making: Mobarakeh Steel Co., accessed June 16, 2016, at https://en.msc.ir/Iron-Making 4336.html.
- Mobbs, P.M, 2010, The mineral industry of Iran, *in*Area reports—International—Africa and the Middle East:
 U.S. Geological Survey Minerals Yearbook 2008, v. III,
 p. 46.1–46.10, accessed January 1, 2016, at http://minerals.usgs.gov/minerals/pubs/country/2008/myb3-2008-ir.pdf.

- Mobbs, P.M, 2011, The mineral industry of Iran, *in*Area reports—International—Africa and the Middle East:
 U.S. Geological Survey Minerals Yearbook 2009, v. III,
 p. 46.1–46.11, accessed January 1, 2016, at http://minerals.usgs.gov/minerals/pubs/country/2009/myb3-2009-ir.pdf.
- Mobbs, P.M, 2012, The mineral industry of Iran, *in*Area reports—International—Africa and the Middle East:
 U.S. Geological Survey Minerals Yearbook 2010, v. III,
 p. 46.1–46.10, accessed January 1, 2016, at http://minerals.usgs.gov/minerals/pubs/country/2010/myb3-2010-ir.pdf.
- Mobbs, P.M, 2013, The mineral industry of Iran, *in*Area reports—International—Africa and the Middle East:
 U.S. Geological Survey Minerals Yearbook 2011, v. III,
 p. 46.1–46.11, accessed January 1, 2016, at http://minerals.usgs.gov/minerals/pubs/country/2010/myb3-2010-ir.pdf.
- Mobbs, P.M, 2015, The mineral industry of Iran, *in*Area reports—International—Africa and the Middle East:
 U.S. Geological Survey Minerals Yearbook 2012, v. III,
 p. 46.1–46.10, accessed January 1, 2016, at http://minerals.usgs.gov/minerals/pubs/country/2010/myb3-2010-ir.pdf.
- Mobin Mining and Construction Co., 2016a, Jalal Abad iron ore mine: Mobin Mining and Construction Co., accessed May 31, 2016, at http://www.mobinco.com/en/projects/jalal/.
- Mobin Mining and Construction Co., 2016b, Mehdi Abad lead & zinc mine: Mobin Mining and Construction Co., accessed January 10, 2016, at http://www.mobinco.com/en/projects/mehdi/.
- Moggridge, Matthew, 2016a, Danieli Group signs big steel contracts with Iran: Steel Times International, February 2, 2016, accessed February 25, 2016, at http://www.steeltimesint.com/news/view/daniel-signs-big-steel-contracts-with-iran.
- Moggridge, Matthew, 2016b, Iranian steelmaker SKS plans major expansion: Steel Times International, February 2, 2016, accessed February 25, 2016, at http://www.steeltimesint.com/news/view/iranian-steelmaker-sks-plans-major-expansion.
- Mostafazan Foundation, 2016, The construction of infrastructure and provision of a supply chain bring Iran's steel industry to a new level: PR Newswire, February 2, 2016, accessed May 6, 2016, at http://www.prnewswire.com/news-releases/the-construction-of-infrastructure-and-provision-of-a-supply-chain-bring-irans-steel-industry-to-a-new-level-300213428.html.
- Mottahedi, A.A., and Mottahedi, Mahdi, 2012, Roadmap of Iranian aluminum industries development, considering new energy cost situation: Proceedings of Iran International Aluminium Conference (IIAC2012), May 15–16, 2012, Arak, Iran, 6 p.

- Mukhopadhyay, Sounak, 2015, Iran discovers 10 new goldmining zones; Boosts capacity at existing Zarshuran Mine: International Business Times, August 7, 2015, accessed February 26, 2016, at http://www.ibtimes.com/iran-discovers-10-new-gold-mining-zones-boosts-capacity-existing-zarshuran-mine-2044109.
- Nasseri, Ladane, and Kalantari, Hashem, 2016, Iran seeks partners for \$10 billion expansion in aluminum: Bloomberg, May 11, 2016, accessed June 3, 2016, at http://www.bloomberg.com/news/articles/2016-05-11/iran-seeks-partners-for-10-billion-expansion-in-aluminum.
- National Geoscience Database of Iran, [undated], List of mineral processing plants: National Geoscience Database of Iran, accessed June 4, 2016, at http://www.ngdir.ir/plants/PlantsList.asp.
- National Iranian Copper Industries Co., 2014, 18 copper industry's development plans announced: National Iranian Copper Industries Co., November 6, 2014, accessed June 6, 2016 at http://www.nicico.com/DesktopModules/News/NewsView.aspx?TabID=1&Site=DouranPortal&Lang=en-US&ItemID=7780&mid=14574&wVersion=Staging.
- National Iranian Copper Industries Co., 2015a, Investment agreement signed for Chah Firouzeh mine: National Iranian Copper Industries Co., October 31, 2015, accessed May 29, 2016, at http://www.nicico.com/DesktopModules/News/NewsView.aspx?TabID=1&Site=DouranPortal&Lang=en-US&ItemID=8508&mid=14574&wVersion=Staging.
- National Iranian Copper Industries Co., 2015b, Sarcheshmeh Copper Complex 2nd development phase inaugurated: National Iranian Copper Industries Co., September 12, 2015, accessed April 20, 2016, at http://www.nicico.com/DesktopModules/News/NewsView.aspx?TabID=1&Site=DouranPortal&Lang=en-US&ItemID=8435&mid=14574&wVersion=Staging.
- National Iranian Copper Industries Co., 2016a, German MKM to invest €1b in Iran's copper industry: National Iranian Copper Industries Co., February 23, 2016, accessed June 2, 2016, at http://www.nicico.com/DesktopModules/News/NewsView.aspx?TabID=1&Site=DouranPortal&Lang=en-US&ItemID=8726&mid=14574&wVersion=Staging.
- National Iranian Copper Industries Co., 2016b, NICICO open to int'l investment in 16 projects: National Iranian Copper Industries Co., April 12, 2016, accessed June 2, 2016, at http://www.nicico.com/DesktopModules/News/NewsView.aspx?TabID=1&Site=DouranPortal&Lang=en-US&ItemID=8852&mid=14574&wVersion=Staging.
- Press TV, 2015a, Iran discovers new gold reserves in Yazd: Press TV, August 7, 2015, accessed March 12, 2016, at http://presstv.ir/Detail/2015/08/07/423656/iran-mining-gold-mineral-yazd-borna.

- Press TV, 2015b, Iran launches massive mining exploration drive: Press TV, November 8, 2015, accessed March 11, 2016, at http://presstv.ir/Detail/2015/11/08/436791/Iran-mining-exploration-Kerman-investment.
- Press TV, 2015c, Iran minerals could rise to \$1.4 trillion: Press TV, September 19, 2015, accessed February 7, 2016, at http://presstv.ir/Detail/2015/09/19/429847/iran-mining-investment-sanctions-mineral.
- Press TV, 2015d, Iran plans biggest mining exploration yet: Press TV, November 14, 2015, accessed March 11, 2016, at http://presstv.ir/Detail/2015/11/14/437599/Iran-mining-exploration-foreign-investment-Karbasian.
- Press TV, 2015e, Massive steel plan to transform east Iran: Press TV, July 7, 2015, accessed February 7, 2016, at http://presstv.ir/Detail/2015/07/07/419156/iran-steel-sangan-investment-karbasian.
- Press TV, 2015f, New mine to add 2 tons to Iran gold output: Press TV, July 27, 2015, accessed June 2, 2016, at http://www.presstv.com/Detail/2015/07/27/422067/iran-gold-mining-sari-gunay-nematzadeh.
- Press TV, 2016a, Iran, Italy, France line up mining deals: Press TV, January 25, 2016, accessed May 10, 2016, at http://www.presstv.com/Detail/2016/01/25/447241/ Iran-mining-foreign-investment-Europe-China/.
- Press TV, 2016b, Iran's IMIDRO, German Aurubis to tap joint potentials: Press TV, June 5, 2016, accessed June 6, 2016, at http://www.presstv.ir/Detail/2016/06/05/469018/Iran-Germany-copper-cooperation.
- Reichl, C., Schatz, M., and Zsak, G., 2016, World mining data: Vienna, Austria, International Organizing Committee for the World Mining Congress, v. 31, 248 p., accessed June 15, 2016, at http://www.en.bmwfw.gv.at/Energy/ Documents/WMD2016.pdf.
- Robinson, Paul, 2015, Forget oil. Other Iranian commodity opportunities: CRU Group, July 29, 2015, accessed May 1, 2016, at http://www.crugroup.com/about-cru/cruinsight/Forget_Oil_Other_Iranian_Commodity_Opportunities.
- Samaneh Kansar Zamnin Co., 2013, Definite and probable reserves of important copper mines of Iran, *in* Mining in Iran 2: Samaneh Kansar Zamnin Co., February 23, 2013, accessed April 7, 2016, at http://www.samanehkansar.com/item/81-definite-and-probable-reserves-of-important-copper-mines-of-iran.html.
- Scientific Quarterly Journal, 2013, Rare earth element and types of the gold deposits in the Sanandaj-Sirjan zone: Scientific Quarterly Journal, Special issue, v. 23, no. 88.3, accessed April 11, 2016, at http://www.gs-journal.ir/Files/216/Content/gold%20and%20rare%20earth%20 element-abstract.pdf.

- Serapio, Manolo, Jr., 2015, Iran ore exports may dry up on weak prices, steel target: Thomson Reuters, September 24, 2015, accessed February 4, 2016, at http://www.reuters.com/article/iran-ironore-exports-idUSL4N11U0AS20150924.
- Sharma, Deepali, 2015, MB Bauxite & Alumina Conf; Iran will need more bauxite to ramp up primary output: Metal Bulletin, October 26, 2015, accessed April 13, 2016, via https://www.metalbulletin.com/Article/3500062/MB-BAUXITE-and-ALUMINA-CONF-Iran-will-need-more-bauxite-to-ramp-up-primary-output.html.
- Staff, 2016, The mineral industry of Iran [advance release], *in* Area reports—International—Africa and the Middle East: U.S. Geological Survey Minerals Yearbook 2013, v. III, p. 52.1–52.9, accessed June 1, 2016, at http://minerals.usgs.gov/minerals/pubs/country/2013/myb3-2013-ir.pdf.
- DKL Engineering, Inc., [undated], Acid plant database: Sulphuric Acid on the Web, accessed June 6, 2016, at http://www.sulphuric-acid.com/sulphuric-acid-on-the-web/ acid%20plants/Acid Plant Index.htm.
- Tajik, H.R., 2016, Iran; A new era?: International Cement Review, April 14, 2016, accessed April 15, 2016, at http://www.cemnet.com/Articles/story/158980/iran-anew-era-.html.
- Tasnim News Agency, 2015, Iran seeks to double steel production by 2025: Tasnim News Agency, August 5, 2015, accessed January 8, 2016, at http://www.tasnimnews.com/en/news/2015/08/05/820643/iran-seeks-to-double-steel-production-by-2025.
- Tasnim News Agency, 2016a, China to implement three aluminum projects in Iran: Tasnim News Agency, March 14, 2016, accessed March 19, 2016, at http://www.tasnimnews.com/en/news/2016/03/14/1028051/china-to-implement-three-aluminum-projects-in-iran.
- Tasnim News Agency, 2016b, Iran to produce rare earth elements; Nuclear chief: Tasnim News Agency, April 10, 2016, accessed April 11, 2016, at http://www.tasnimnews.com/en/news/2016/04/10/1044208/iran-to-produce-rare-earth-elements-nuclear-chief.
- Tete Mining, [undated], Tete Mining & Beroner Marble: Tete Mining, 4 p., accessed June 15, 2016, at http://www.port724.com:8080/images/site/197019/documents/1415410601/tete_catalog.pdf.
- Thomson Reuters, 2015, Iran hikes mines royalty: Trade Arabia, March 12, 2015, accessed May 31, 2016, at http://www.tradearabia.com/news/OGN_277402.html.
- Trade Arabia, 2015, Iran plans to double mining share n GDP: Dubai, United Arab Emirates, Trade Arabia, December 27, 2015, accessed January 15, 2016, at http://www.tradearabia.com/news/IND 297531.html.

- U.S. Department of the Treasury, 2016, Frequently asked questions relating to the lifting of certain U.S. sanctions under the Joint Comprehensive Plan of Action on Implementation Day: Washington, D.C., U.S. Department of the Treasury, March 24, 40 p., accessed June 2, 2016, at https://www.treasury.gov/resource-center/sanctions/Programs/Documents/jcpoa fags.pdf.
- U.S. Geological Survey, 2016, Mineral Commodity Summaries 2016: U.S. Geological Survey, January, 202 p., http://dx.doi.org/10.3133/70140094.
- White House, 2016, Implementation Day: White House Web page, January 16, 2016, accessed January 17, 2016, at https://www.whitehouse.gov/issues/foreign-policy/iran-deal.
- World Bank, 2015, Iran, Islamic Rep. [data by country]: World Bank data, accessed January 3, 2016, at http://data.worldbank.org/country/iran-islamic-republic.
- World Steel Association, 2015, Steel statistical yearbook 2015: World Steel Association, 122 p., accessed January 4, 2016, at http://www.worldsteel.org/dms/internetDocumentList/bookshop/2015/Steel-Statistical-Yearbook-2015/document/Steel%20Statistical%20Yearbook%202015.pdf.
- World Steel Association, 2016, Crude steel production data 2015: World Steel Association, January 25, 2016, 2 p., accessed February 2, 2016, at https://www.worldsteel.org/dms/internetDocumentList/press-release-downloads/2016/2015-Dec-Crude-Steel-Production-table/document/2015%20Crude%20Steel%20Production%20Statistics%20 Tables.pdf.
- Yazdizadeh, Mansour, 2016, Esfahan Steel (Iran)—"Many steel import steel goods will be replaced with domestically produced material in the future": Metal Expert interview, accessed April 3, 2016, at http://www.menasteeltrade.com/market-news/13-news/interviews/315-esfahan-steel-iran-many-import-steel-goods-will-be-replaced-with-domestically-produced-material-in-the-future.
- Zanjan Zinc Khales Sazan Industrial Group, 2016, Introduction of the company: Zanjan Zinc Khales Sazan Industrial Group, accessed May 15, 2016, at http://www.zzkico.ir/en-US.
- Zürcher, Lukas, Bookstrom A.A., Hammarstrom, J.M., Mars, J.C., Ludington, Steve, Zientek, M.L., Dunlap, Pamela, and Wallis, J.C., with contributions from Drew, L.J., Sutphin, D.M., Berger, B.R., Herrington, R.J., Billa, Mario, Kuşcu, İlkay, Moon, C.J., and Richards, J.P., 2015, Porphyry copper assessment of the Tethys region of western and southern Asia: U.S. Geological Survey Scientific Investigations Report 2010–5090–V, 232 p., and spatial data, http://dx.doi.org/10.3133/sir20105090V.

Manuscript approved June 24, 2016

Prepared by the USGS Science Publishing Network Reston Publishing Service Center Edited by Natalie Juda Illustrations and layout by Caryl J. Wipperfurth

For more information concerning this report, please contact:

Director, National Minerals Information Center U.S. Geological Survey 12201 Sunrise Valley Drive 988 National Center Reston, VA 20192

Email: nmicrecordsmgt@usgs.gov

Or visit the USGS Minerals Information Web site at http://minerals.usgs.gov/minerals/

SBN 978-1-4113-4066-4

